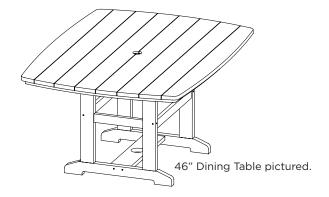
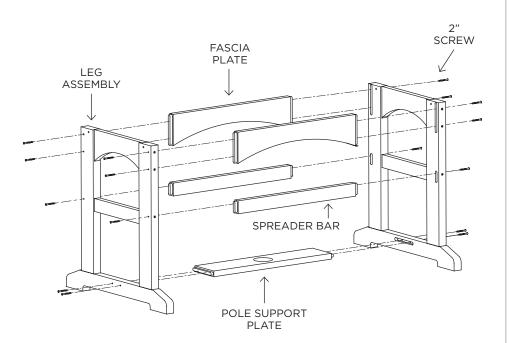


46" & 72" DINING TABLE **INSTRUCTIONS**



ASSEMBLY

STEP 1. Use (16) 2" screws to attach fascia plates, spreaders and pole support plate to leg assemblies.



HARDWARE PACK

Hardware Pack Weight: 5.45 oz.

(4) 2" BOLTS

(16) 2" SCREWS

(4) LOCK NUTS

(4) WASHERS

(1) ALLEN WRENCH

(1) SQUARE-HEAD BIT

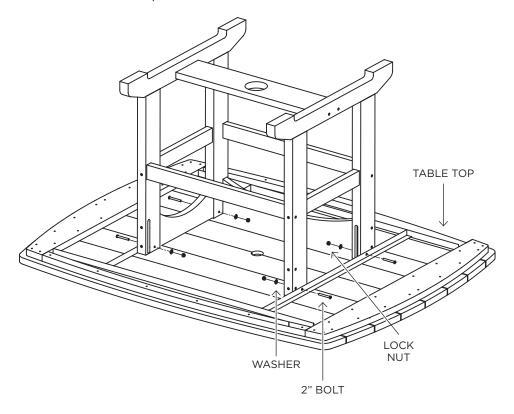
TABLE PARTS

- (2) LEG ASSEMBLIES
- (2) FASCIA PLATES
- (2) SPREADER BARS
- (1) POLE SUPPORT PLATE
- (1) TABLE TOP

SUGGESTED TOOLS

- PHILLIPS HEAD SCREWDRIVER
- DRILL

STEP 2. Use (4) 2" bolts, (4) washers and (4) lock nuts to attach leg structure to table top.



Congratulations on purchasing this Durawood 46" or 72" Dining Table. QUESTIONS REGARDING THIS PRODUCT? Call our customer service team, 800.643.3522.

RESIDENTIAL WARRANTY - This quality product includes a FULL LIFETIME WARRANTY for RESIDENTIAL CUSTOMERS. In the unlikely event any splintering, rotting, cracking, peeling, chipping, insect infestation or other damage should ever occur, The Hammock Source will replace this furniture, at no charge to you. Note that an original sales receipt must accompany any returned product, along with a Return Authorization Number from Hammock Source customer service; call toll-free at 800.643.3522.

CONTRACTOR WARRANTY - CONTRACTORS receive a FULL 7-YEAR WARRANTY. Follow the same steps outlined above.